# Let's Learn English



Workbook
Part I
GRADE 5

National Institute of Education **Educational Publications Department** 

Monitoring and Supervision

Mrs. W. D. Padmini Nalika - Commissioner General of Educational Publications

- Educational Publications Department

**Directions** 

Mrs. W. A. Nirmala Piyaseeli - Commissioner of Educational Publications

(Development) Educational Publications

Department

**Co-ordination** 

Mr. Ranjith Iluppitiya - Deputy Commissioner

**Educational Publications Department** 

Mrs. W. Indumini Darshika - Assistant Commissioner

- Educational Publications Department

Written by:

K. Benadict

D.D. Deepika Nilmini Fernando

W. M. Shamali P. Jayaratne

Madhuri Kannangara

Nilani D. Karunaarachchi

Aruni Subhasini Koswatta

R. K. Champika Malkanthi Kumari H.

L. Anusha Dilrukshi Lankathileke

D. M. M. Madumali

S. N. M. Anusha Ruwanthi Namaratne

K. D. Nayana Priyadarshani Perera M.

M. Deepika P. Waidyaratne Renuka

Walawevithana

Darshani Wickramasinghe

First Published in Sri Lanka in 2002 by the Educational Publications Department

These textbooks were developed with the assistance of the Primary English Language Project funded by the United Kindom Department for International Development.

© Ministry of Education and Higher Education 2002

Second Print	-	2002	Eight Print	-	2008
Third Print	-	2003	Ninth Print	-	2009
Fourth Print	-	2004	Tenth Print	-	2010
Fifth Print	-	2005	Eleventh Print	-	2011
Sixth Print	-	2006	Twelfth Print	-	2012
Seventh Print	-	2007	Thirteenth Print	-	2013
			Fourteenth Print	-	2014
			Fifteenth Print	-	2015
			Sixteenth Print	-	2016
			Seventeenth Print	-	2017
			Eighteenth Print	-	2018

#### ISBN 955-25-0013-3

All rights reserved. No reproduction, copy or transmission of this publication may be made without written permission.

Designed S. M. Sampath Senanayake

Illustrated by K. N. Indralal Manjula Karunathilake Project Team

Leader: W. A. Stanley Fernando

Published by the Educational Publications Department Printed by: Department of Government Printing, Colombo 08.

### The National Anthem of Sri Lanka

Sri Lanka Matha

Apa Sri Lanka Namo Namo Namo Matha

Sundara siri barinee, surendi athi sobamana Lanka

Dhanya dhanaya neka mal palaturu piri jaya bhoomiya ramya

Apa hata sepa siri setha sadana jeewanaye matha

Piliganu mena apa bhakthi pooja Namo Namo Matha

Apa Sri Lanka Namo Namo Namo Matha

Oba we apa vidya

Obamaya apa sathya

Oba we apa shakthi

Apa hada thula bhakthi

Oba apa aloke

Apage anuprane

Oba apa jeevana we

Apa mukthiya oba we

Nava jeevana demine, nithina apa pubudukaran matha

Gnana veerya vadawamina regena yanu mana jaya bhoomi kara

Eka mavakage daru kela bevina

Yamu yamu vee nopama

Prema vada sema bheda durerada

Namo, Namo Matha

Apa Sri Lanka Namo Namo Namo Matha

අපි වෙමු එක මවකගේ දරුවෝ එක නිවසෙහි වෙසෙනා එක පාටැති එක රුධිරය වේ අප කය තුළ දුවනා

එබැවිනි අපි වෙමු සොයුරු සොයුරියෝ එක ලෙස එහි වැඩෙනා ජීවත් වන අප මෙම නිවසේ සොඳින සිටිය යුතු වේ

සැමට ම මෙත් කරුණා ගුණෙනී වෙළී සමගි දමිනී රන් මිණි මුතු නො ව එය ම ය සැපතා කිසි කල නොම දිරනා

- ආනන්ද සමරකෝන් -

ஒரு தாய் மக்கள் நாமாவோம் ஒன்றே நாம் வாழுமில்லம் நன்றே உடலில் ஓடும் ஒன்றே நம் குருதி நிறம்

அதனால் சகோதரர் நாமாவோம் ஒன்றாய் வாழும் வளரும் நாம் நன்றாய் இவ் இல்லினிலே நலமே வாழ்தல் வேண்டுமன்றோ

யாவரும் அன்பு கருணையுடன் ஒற்றுமை சிறக்க வாழ்ந்திடுதல் பொன்னும் மணியும் முத்துமல்ல - அதுவே யான்று மழியாச் செல்வமன்றோ

> ஆனந்த சமரக்கோன் கவிதையின் பெயர்ப்பு



### Being innovative, changing with right knowledge Be a light to the country as well as to the world

#### Message from the Hon. Minister of Education

The past two decades have been significant in the world history due to changes that took place in technology. The present students face a lot of new challenges along with the rapid development of Information Technology, communication and other related fields. The manner of career opportunities are liable to change specifically in the near future. In such an environment, with a new technological and intellectual society, thousands of innovative career opportunities would be created. To win those challenges, it is the responsibility of the Sri Lankan Government and myself, as the Minister of Education, to empower you all.

This book is a product of free education. Your aim must be to use this book properly and acquire the necessary knowledge out of it. The government in turn is able to provide free textbooks to you, as a result of the commitment and labour of your parents and elders.

Since we have understood that the education is crucial in deciding the future of a country, the government has taken steps to change curriculum to suit the rapid changes of the technological world. Hence , you have to dedicate yourselves to become productive citizens. I believe that the knowledge this book provides will suffice your aim.

It is your duty to give a proper value to the money spent by the government on your education. Also you should understand that education determines your future. Make sure that you reach the optimum social stratum through education.

I congratulate you to enjoy that benefits of free education and bloom as an honoured citizen who takes the name of Sri Lanka to the world.

Akila Viraj Kariyawasam

Minister of Education

#### Foreword

You have been born in a country, which has been eulogized as the "Pearl of the Indian Ocean". Though your motherland is small in size, its value is immeasurable. You, who have been born in such a precious country, are really fortunate. Our sole intention is to see you as a successful citizen who has learnt well, adorned with good qualities, who is wise and powerful making your country an ideal place. The government provides you all the facilities for education in order to achieve that expectation. As one of the measures taken by the government towards that, this book is gifted to you.

By now, new textbooks compiled in accordance with the new primary curricula have been introduced to grades one, two and three. This time, a set of new textbooks has been introduced to grade four. After introducing new textbooks for grade five in 2020, the revision of the primary curricula will be completed.

I would like to express my heartiest thanks to the members of both panels of writers and editors and to the staff of the Educational Publications Department for involving in making this book available to you.

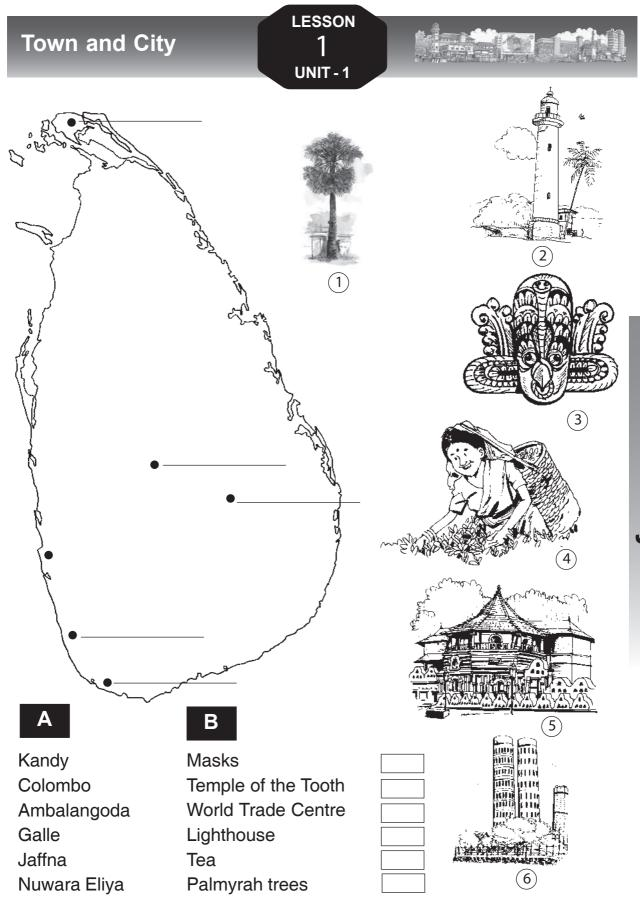
### W. D. Padmini Nalika

Commissioner General of Educational Publications. Educational Publications Department, Isurupaya, Battaramulla, 07.05.2018.

# Let's Learn English

# Workbook Part I GRADE 5

CONTENTS				
Unit 1 - 2	Town and City	01		
Unit 3 - 4	Festivals	25		
	Revision 1	49		
Unit 5 - 6	Sports and Hobbies	55		



### Fill in the blanks

Α.	1.	The famous Temple of the Tooth is in
	0	The few are making the who will be
	2.	The famous natural harbour is in
	3.	The famous Dutch fort is
	4.	The beautiful lighthouse
В.	1. I	Mark the town/city nearest to you on the map.
	2 1	Write the name

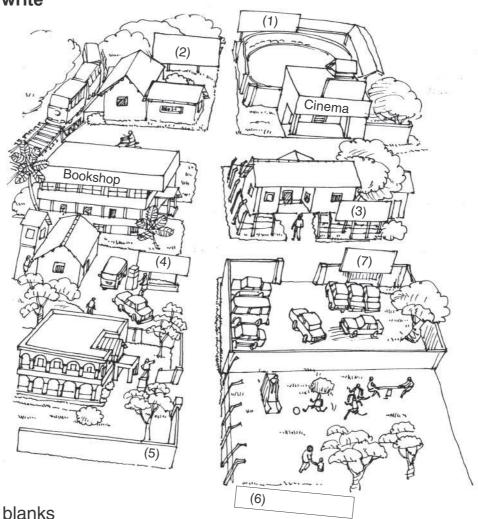
### Complete the table

	Name of the city	What it is famous for
Example	Hikkaduwa	corals
1.		
2.		
3.		
4.		
5.		

# LESSON 2 UNIT-1



#### Listen and write



- Fill in the blanks
- (where?) between, next to, opposite, behind.
- (what?) police station, museum, children's park, stadium, car park, filling station, book shop
- 1. The police station is ......(where?) the car park and the cinema.
- 2. The museum is next to the .....(what?)
- 3. The stadium is .....(where?) the cinema
- 4. The car park is .....(where?) the filling station.
- 5. The filling station is ......(where?) the ............ (what?) and the......(what?).

# LESSON 2 UNIT-1

### **Town and City**

### Read and label the map

railway station	
	stadium
	supermarket
bank	

- 1 Where is the police station? It is between the supermarket and the stadium.
- 2. What is behind the stadium? The car park.
- 3. Where is the children's park? It is next to the supermarket.
- 4. What is opposite the police station? The museum.
- 5. What is between the museum and the bank? The filling station.

### Write


- Railway station/opposite/cinema.
   The railway station is opposite the cinema.
- 2. Supermarket/ between/ stadium/ car park.
  The supermarket is between ......and the......and
- 3. Children's park/ next to / police station

LESSON

3
UNIT-1



### Read and label



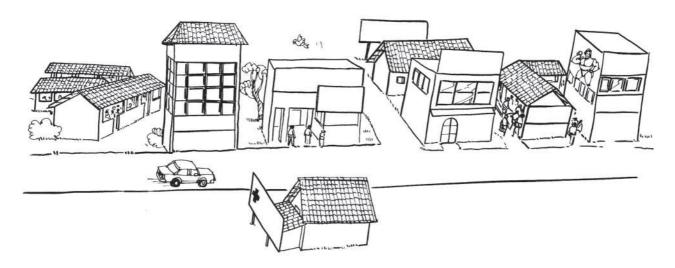
You are on Rose Street now. Go along the street past the cinema on your right and the market on your left. Go over the level crossing and turn right into Main Street. There is a medical centre on your left. Go round the clock tower and walk past the library and shopping centre. Then turn left into the lane opposite the bank.

Where are you?

### Read and number

Go past the library and the shopping centre.	
Turn left opposite the bank.	
Go over the level crossing.	
Turn right into Main Street.	


### Read, find and label



- 1. The cinema is opposite the medical centre at the corner.
- 2. The shopping centre is between the cinema and the school.
- 3. The bank is opposite the cinema.
- 4. The library is behind the bank.

LESSON
4
UNIT-1





- 1. The buildings are very.....
- 2. The shanties are...... and...... and.....
- 3. The gardens are.....
- 4. The flats are .....



### Write the sentences correctly


Use capital letters, full stops and put spaces between the words.

- 1. iliveinatown
  I live in a town.
- 2. therearesomebighouses
- 3. therearesomesmallhouses
- 4. somehouseshavewalls
- 5. somehouseshavefences
- 6. wealllivehappily

# 



### Look, say and write



### Where do we go if...

- 1. we want to buy some fruits? We go to the market.
- 2. we want to get some medicine?
- 3. we want to play?
- 4. we want to watch a film?
- 5. we want to get a book to read?
- 6. we want to catch a bus?
- 7. we want to deposit some money?

### Look and write




She is going to the library to read books.



She is going to.....



She is .....to .....



Put the words into groups.

fruits
money
vegetables
a roll of plaster
tablets
toys
fish
market


LESSON

6
UNIT-1



### **Complete the sentences**





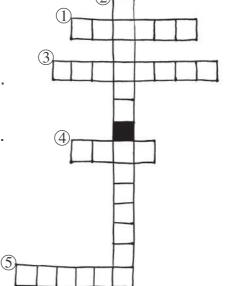
Do the puzzle

### Across

- 1. We buy ..... from the post office.
- 3. We can get ..... from the hospital.
- 4. Children can ..... in the playground.
- 5. We can buy fruit at the super .....

### Down

2. We can open a ...... at the bank.



### Make sentences and match





We go to the hospital to get medicine.



library/ read/ books bank/ get/ money hospital/ get/ medicine

T UNIT-1



### Listen and number




### Read and match

Good morning. Can I help you?	
Yes, here you are.	
It's seventy-five rupees.	
Yes, we have some postcards.	

They are fifteen rupees each.

- A. How much is it?
- B. Yes please. Can I have a road map of Sri Lanka?
- C. Do you have any picture postcards of Kandy town?
- D. How much are they?



# $\underset{\text{UNIT-1}}{\textbf{ESSON}}$




Use the correct question word and fill in the blanks What Where When 1. \_\_\_\_ can you see at the exhibition? Plants and flowers. 2. \_\_\_\_\_ is the cricket match held? At the municipal grounds. 3. \_\_\_\_\_ is the book sale? From the 17th to the 18th 4. \_\_\_\_\_ is the name of the children's drama? Little Red Riding Hood. Mark true or false Write the wrong sentences correctly. 1. The book fair is from the 14th to the 16th 2. The plants and flowers exhibition will be open from 2.00 p.m. to 6.00 p.m. 3. The cricket match starts on the 15th. 4. The book fair is held in the school library.

5. Kahawala senior school drama society presents

"Little Red Riding Hood".

### Write the notice



### An art exhibition

There will be		

### Fill in the grid

Event	Date	Time	Place
Little Red Riding Hood			
	17th to 18th March		
		From 3.00 p.m. to	
		9.00 p.m.	
			Municipal grounds

LESSON UNIT-2



### Look and write



Do not

Don't



Do not -



Do not \_\_\_\_\_



Do not \_\_\_\_\_

### Match and write



- 1. Do not throw rubbish.
- 2. Do not park here.
- 3. Do not touch.
- 4. Do not blow the horn.



It blocks the entrance.

There is a hospital nearby.

It makes the city dirty.

It is dangerous.

- Don't throw rubbish **because** it makes the city dirty. 1.
- 2.
- 3.
- 4.

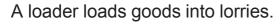
### **Listen number and say**












A sweeper sweeps the road.

A waiter brings food and drink.

A parking attendant helps to park vehicles.

A cobbler repairs shoes.



### Who are these people?

- 1. Someone who repairs shoes.
- 2. Someone who sweeps the road. \_\_\_\_\_\_ .
- 3. Someone who helps to park cars. \_\_\_\_\_\_ .
- 4. Someone who brings food and drink in a hotel. \_\_\_\_\_\_ .
- 5. Someone who loads goods into lorries. \_\_\_\_\_\_ .

LESSON

3
UNIT-2




### Look, read and complete

Dear Kandu,
Malpura is a big town but it is very nice.
Vehicles don't go fast here.
There is no black smoke in the town.
There is no loud noise.
There is no rubbish on the roads.

Come and spend a few days in my town.
You will like it.

- 1. The roads are clean.
- 2. The air is clean.
- 3. It is very quiet.
- 4. They go slowly




### **Match and write**

It's too loud. It's too fast. It's too dirty.



Your little brother Boola.


- 2
- 3. \_\_\_\_\_
- 4. \_\_\_\_\_








### **Choose and complete**

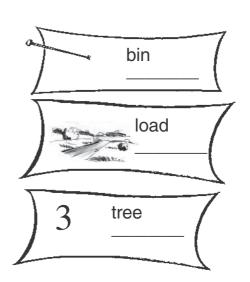




- 1. City A is but City B is clean.
- 2. City A is noisy but city B is —
- 3. City A is but City B is not crowded.

### Look, find and write





LESSON

5
UNIT-2



### Bingo

mangosteens cashew nuts	rambuttan salt pans
palmyrah trees gems	betel corals
A	В

### Make sentences and write

Gampaha		masks
Bataleeya		corals
Bibile	is famous for	cashew nuts
Ambalangoda		oranges
Hikkaduwa		betel
1		
1 2		
3		
4		
5		

LESSON

6
UNIT-2

# **Town and City**

### Read and find

What are the names of these cities/towns?

PATAUARNR	PGAHMAA	
This is a city in the Sabaragamuwa province. It got its name because of the valuable gems found there. The name of this means the "City of Gems".	This is a big town in the Wester province. The name of this cit means "Five Villages".	
Write "T" (True) or "F" (False)		
Sigiriya got its name from the name of a k	ing.	
Gampaha got its name because it is a co	llection of five villages.	
Galle got its name from the shape of a roo	ck.	
Ratnapura got its name because it has a p	port.	
Kankesanthurai is famous for gems.		
Correct the sentences  1  2		
3		
5		

LESSON
7
UNIT-2



### Rearrange and write sentences

large/Sydney/has/population/a/very
 the harbour/The opera house/near/is
 The opera house/a boat/like/the sails/is/of
 Sydney/The Olympic Games/in/held/were

### Complete the paragraph.

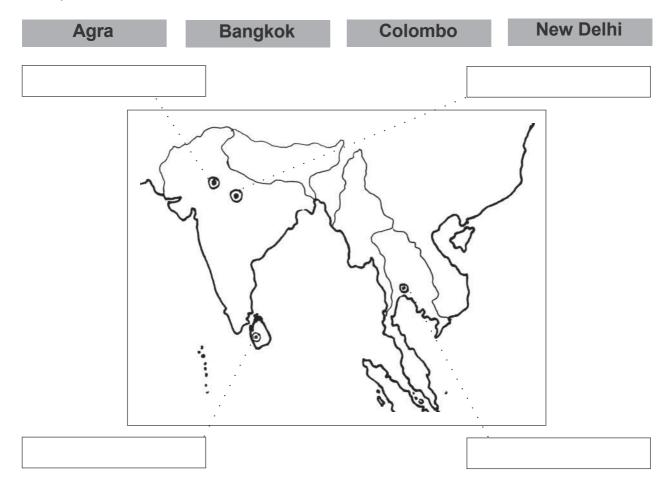
Use the words given below. You can use one word more than once.

(landmark, opera house, famous, population, harbour, boat, sails, Olympic Games)



Sydney is a ——— city i	————city in Australia. It has a very large ———.		
The Sydney——is —			
The opera house building looks lil	ke the of a		
The Sydney bridge is another fam	nous The 2000		
	were held in Sydney.		

### Find, match and write



### **Match and write**

	india	Inaliand	Sri Lanka
	Sri Jayawardenapura	New Delhi	Bangkok
1. 2.	Bangkok is the capital of 1	Thailand.	
3. 4.			<del></del> .



### Read and match

Α

- 1. Vesak
- 2. Ramazan
- 3. Sinhala and Tamil New Year
- 4. Deepavali
- 5. Christmas

B

- a. is celebrated / April
- b. is celebrated / the Hindus
- c. is celebrated / December
- d. is celebrated / the Buddhists
- e. is celebrated / the Muslims



Write sentences using by or in

by - people

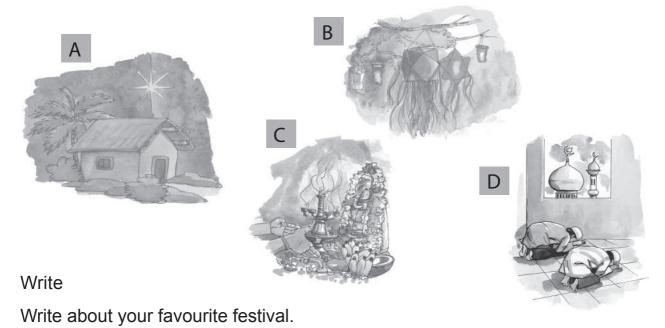
in - month

- 1. Vesak is celebrated by the Buddhists.
- 2. ————
- 3. ————
- 5. ————

### Fill in the blanks

My favourite festival is

- 1. Christmas is celebrated by ————.
- 2. Vesak is celebrated in ————.
- 3. Deepavali is celebrated in —
- 4. Ramazan is celebrated by —



# **Festivals**

# LESSON 2 UNIT-3



### Find and write

In which lines do you find these words?

Word / words	Line/lines
Diwali	1, 2, 7, & 8
shining oil lamps	
fireworks	
sweets	
noise	
girls and boys	

### Find the words and lines







### **Listen and complete**


- 1. celebrate Deepavali.
- 2. It is a very colourful ————.
- 3. People light ———.
- 4. They wear new ————.

LESSON 2 UNIT - 3

### Look, Find and write

Find words with the <u>underlined</u> letters and sounds. Use picture clues.

l <u>amps</u>	st <u>amps</u>
b <u>oys</u>	
th <u>ree</u>	
l <u>ots</u>	
a <u>gain</u>	



### Write

Write a poem about your favourite festival.











# LESSON 3 UNIT-3



#### Listen and number

ld -	UI - Fitr
ld -	UI - Alha
Mila	d - Un - Nabi
Fill i	n the blanks
1.	Id - UI - Fitr celebrates —
2.	Milad -Un-Nabi celebrates
3.	Id- UI - Alha celebrates ————————————————————————————————————
4.	The Ramazan festival is celebrated on the ———————————————————————————————————
5.	The Haj festival ————————————————————————————————————
6.	The Id - UI - Fitr festival — on the — this year.


#### **Find and Write**

Find the dates of the above Muslim festivals this year. Look at step 2 of the Pupil's book and write sentences.



#### Write

Write one sentence each about any two festivals you know.



#### Read, find and write




- 1. A special song people sing at Christmas time = —————
- 2. A figure of person made of snow = —
- 3. A vehicle pulled by a horse to travel over snow = ———.



LESSON UNIT - 3

# **Festivals**

#### Find and write



#### Find the words and circle








t	a	n	g	е		b	m	Z
d	е	S	a	n	t	a	b	С
b	е	У	S	I	е	i	g	h
h	0	r	S	е	g	b	r	S
		d e b e	d e s b e y	d e s a b e y s	d e s a n b e y s l	d e s a n t b e y s l e	d e s a n t a b e y s l e i	d e s a n t a b b e y s l e i g

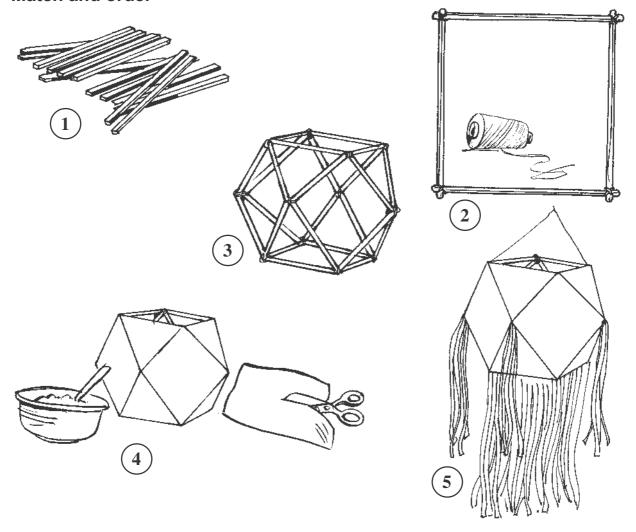








#### Match and order



Tie the six bamboo squares together.	
Cut and paste some streamers.	
Cover the sides with coloured tissue paper.	
Cut twenty-four pieces of bamboo of the same length.	
Tie the ends of the bamboo sticks and make six squares.	



LESSON

5
UNIT-3

# **Festivals**

#### Read, find and write

a pair of scissors

a knife

glue

a piece of string









What did Amali Use...

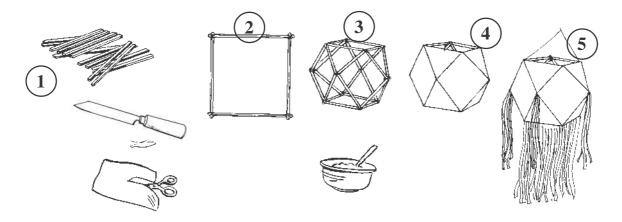
to cut the bamboo = ———.

to tie the bamboo sticks = ———.

to paste the coloured tissue = ———.

to cut the coloured tissue = ———.

#### Order and write



- 1. Cut the bamboo with a knife.
- 2. ————
- 3. ————
- 4. ————
- 5. ————

# **Festivals**

6
UNIT-3



#### Write a wish

1. ————

2. ————

3. ————

4. ———

5. ————

#### Send a greeting card to a friend.

- 1. Write a wish on the greeting card.
- 2. Put the card inside an envelope and seal it.
- 3. Paste on a stamp.
- 4. Post the card.
- 5. The postman will collect the card from the post box,
- 6. He will stamp the card at the post office.
- 7. He will send the cards to the mail exchange.
- 8. Postmen will sort the cards at the mail exchange.
- 9. They will send the cards to the correct post office.
- 10. A postman will deliver the card to your friend.













#### Look and write

Write a matching caption for each picture



### **Festivals**

# LESSON 7 UNIT-3



#### Find and write

Some words from Amali's letter cannot be read. Can you write them against their present tense form.

Dear Meena,

Thank you for the New Year greeting card. I <u>received</u> it yesterday.

We had a very exciting New Years Day this time. Our uncle working in Dubai *came* home this year. He *brought* presents for everyone.

My mother *prepared* a lot of sweet meats like kevum, kokis, aluwa and dodol for us to eat. We *shared* these sweet meats with our neighbours. We *wore* new clothes and worshipped our elders. We *went* to the temple in the morning. In the afternoon we *played* games.

1. bring - ———————————————————————————————————	
i. billig	
2. come - ———————————————————————————————————	
3. go - ——————————————————————————————————	
1. play - ———————————————————————————————————	_
5. prepare	
S. receive - ———————————————————————————————————	_
7. share - ———————————————————————————————————	
Tonaro	
B. wear	

#### Write sentences







Meena wrote the New Year card on 11th April and posted it on 12th April. Amali *received* the card on 16th April.

Kusum (write) 20/12 \_\_\_\_\_ (post) 21/12 \_\_\_\_\_ Roy (receive) 24/12 Ruwan (write) 12/05 \_\_\_\_\_ (post) 14/05 \_\_\_\_ Kusum (receive) 17/05

#### Write

Which is your m	nost important	festival?
-----------------	----------------	-----------

How do you celebrate it?

Our most important festival is ———— We ————

LESSON 8 UNIT-3



### Correct the underlined words and write

1.	We celebrate <u>Depavali</u> in May.				
2.	We decorate Christmas trees for <u>Vesak.</u>				
3.	We go to church on Deepa	We go to <u>church</u> on Deepavali festival day.			
4.	We celebrate Sinhala and	Tamil New Year in	October.		
5.	We light oil lamps on Ram	<u>azan</u> day.			
Fil	I in the blanks				
	prepare decorate	celebrate	share	visit	
1.	At Christmas people ———	———— their ho	ouses with Christ	mas trees.	
2.	People ——— spe	cial sweet meats fo	r Sinhala and Tan	nil New year	
3.	People prepare a lot of tasty food and ——————————————————————————————————				
4.	People —	———— Deepav	ali in October.		
	During the New Year festival and relatives.	season people—		their friends	

#### Look and write

#### 1. Vesak

decorate Christmas trees
make Vesak lanterns

At vesak we do not decorate Christmas trees.

We make Vesak lanterns.

#### 2. Christmas

light oil lamps
decorate Christmas trees

#### 3. Deepavali

celebrate/May
celebrate/October

Deepavali is not celebrated in May.

It is celebrated in October.

### 4. Sinhala and Tamil New year

celebrate / December
celebrate / April

#### 5. Ramazan

at the beginning of fasting season at the end of fasting season

# LESSON 1 UNIT-4



# Read and complete

MA	"This is how I ———	(make)	watalappan. First I		
@.j.j/		–(take) some jaggery,			
		(			
		(mix) it with			
A 10 11		(heat) the			
		- (add) the eggs to the			
		t I ————			
drops of vanille	, ,		, ,		
•		(mix) everything well. T			
. ,		ishes. Lastly I———	——— (steam)		
the mixture in	the dishes for about for	orty-five minutes."			
take - took	beat - beat	steam - steamed	grate - grated		
add - added	make - made	mix - mixed	pour - poured		
Read and nur	mber				
Beat the eggs			( )		
Add the eggs	to the mixture.		( )		
Take some jag	gs and vanilla.	(1)			
Steam the mix	ture in the dishes.		( )		
Mix the jagger	( )				
Pour the mixtu	Pour the mixture into little dishes.				
Add a little var	nilla.		( )		
Grate the jagg	ery.		( )		

#### Look and write

Why doesn't Roy like the pair of shorts? (Long)
 They're too long for him.



2. Why doesn't Meena like the skirt? (short)



3. Why doesn't Ruwan like the trousers? (big)

They're —————.



4. Why doesn't Amali like the blouse? (tight)

It's ————.

#### Sort and write

Read the list of clothes in the Pupil's book. Sort them into groups. Add your own ideas to the list.

Men's clothes	Women's	Both
verti	skirt	

# **Festivals**

# LESSON 3 UNIT-4



#### Match and write

A

racing playing fighting singing В

carols
bullock carts
raban
pillow





- 1. raban playing
- 2. ————
- 4 -----



Draw and write

Draw a picture. Name the festival. Make a sentence.

We see----- at-----

LESSON
4
UNIT-4

#### Complete the paragraph

Use the following verbs to fill in the blanks

wear	decorate	clean	prepare	bathe	make
Thai Pongal is a harvest festival. People ————————————————————————————————————					
houses to ——		— for this fe	stival. They		
— new clothes on this day. They———				pongal rice	on this day.
On Madu Pongal Day people ————			——— their	bulls and co	ows and ——
———— them with garlands of flowers.					

#### Write

Help Roy to write about Christmas.

- Religious festival
- Decorate the house / Christmas tree
- Make a Christmas cake
- Go to church
- Send Christmas cards
- Sing carols





# LESSON 5 UNIT-4



# Practise question and answer

1.	What has Amali's mother made? (Amali's mother has made kevum and kevum and kokis	<u>cokis.</u>	
2.	What has ———————————————————————————————————	? ( Roy's mother/bake	∍?)
3.	What has  Nizar's mother  (Nizar's mother /prepare/watalappan)		are?)
4.	What ————————————————————————————————————		cook?)
Wri	te		
1.	What has Roy's mother baked? She has baked a Christmas cake.		
2.	What-		
	She —		
3.	What-	?	
	She —		
4.	What-	?	
	She —		

# **Complete the sentences**

	-	
1.	Sinhala and Tamil New Year is cell is held in April.	elebrated by the Sinhala and Tamil people.
2.	Christmas ————— -	by the Christians.
	It	•
3.	Thai Pongal ————————————————————————————————————	by the Tamils.
	lt	—— in January.
4.	Vesak — — —	——— by the Buddhists.
	It	in May.
5.	Ramazan ———	by the Muslims.
	It	——at the end of the fasting period.
Dr	aw and write	
4	Draw a picture of a factival	
1. 2.	Draw a picture of a festival.  Write about the festival.	

# **Festivals**


# $\begin{array}{c} \text{LESSON} \\ 7 \\ \text{UNIT-4} \end{array}$



#### Read and complete

"This special greeting is for Nizar and his family who are celebrating Ramazan. Best wishes and good luck to them on this happy day.

This greeting comes from their friends Ruwan, Amali, Meena, Kusum, Roy. Pancha and Kandu".




#### Now write a Christmas greeting for Roy.

"This special ———— is	for ——and -	family
who are celebrating —	Best	——and good——
to	——on this happy o	day. This———
comes from-		."

#### Write

Write your own greeting to a friend



LESSON 8

**Festivals** 

#### Complete the paragraph

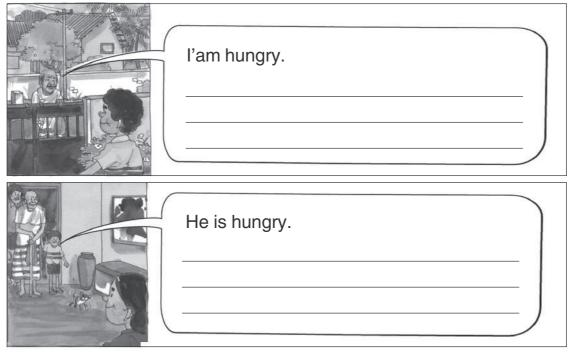
Use the past tense of the verbs given below. You can use one verb more than once.

want - wanted	call - called	see - saw
tell - told	say - said	ask - asked

It was New Year's Day. Ruwan ———	———an old man at the gate. He
this to his father.	The father ————Ruwan
to find out what the old man ————	The old man
Ruwan that he ———— so	mething to eat. Ruwan ————
	——— him that they had lots of things
to eat. Ruwan ————his r	mother that he ———— to
share the food with his visitor. His mot	ner ———— that it was a very
good thing to do on New Year's Day.	

#### Write

Fill in the speech bubbles.



Places where you can buy things

supermarket

book shop

grocery stores

supermarket filling station

sports club

waitress

textile shop

traffic warden

medical centre

sweeper

pharmacy

loader

post office

children's park

railway station library waiter

stadium

bank

cobbler cinema

Places of enjoyment and recreation

cinema

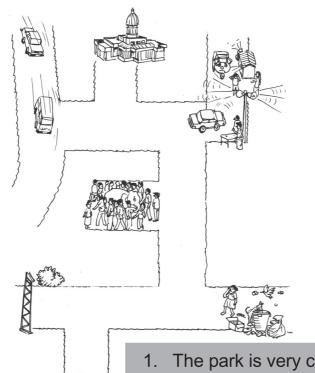
Places where you get services

bank

#### Look, read and complete

Nizar wants to go to the book sale at the town hall.

Help him to avoid problems.



- 1. The park is very crowded.
- 2. There is smelly garbage everywhere.
- 3. It's not very safe. Vehicles are going very fast.
- 4. There is a gate across the road.
- 5. It's very noisy.

(left, right, straight on)

Go along the road but don't turn ———. (—) Turn——.

Go along the road but don't go ———.( ——). Turn——.

Then go along the road but don't turn ————(———). Turn————.

The town hall is at the end of the street.

# LESSON $oldsymbol{2}$ REVISION 1

#### **Answer and write**



## Pancha's Quiz

- 1. What is the name of the beautiful building which was built by Emperor Shah Jahan?
- 2. Name of an ancient city in Sri Lanka.

\_\_\_\_\_

- 3. What is the name of the country where Sydney Opera House is?
- 4. What is the town in Sri Lanka famous for corals?
- 5. What is the name of the town in Sri Lanka which means five villages?



Find the names of the countries/cities/towns/festivals/places
The first and the last letter are correct.

HKKUDWIAA	CTMASHIRS	
GPAAMHA	ASTARLUIA	
TMHAJAAL	ADRAPARUHUNA	

#### Read, find and write











- 1. Write the name of a festival celebrated by the Muslims.
- 2. Name three things you need to make a Vesak lantern.
- 3. Write three special games played at New Year.
- 4. What is the name of the Hindu festival at which people light a lot of oil lamps?
- 5. At this festival people treat cows and bulls in a special way.
- 6. A festival at which people decorate a special tree with lights.
- 7. A festival celebrated by both Sinhala and Tamil people.

#### Fill in the blank spaces and read

# 

- 1. April
- 2. New Year
- 3. Christmas
- 4. Thai Pongal

- 5. December
- 6. Ramazan
- 7. 25th
- 8. Deepavali



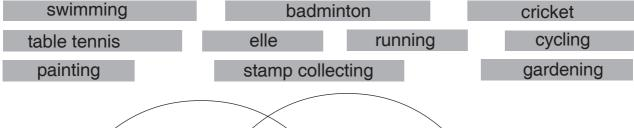








#### **Complete the diagram**



sports both hobbies

#### Look, say and write

- What will they do?
- Who will they play with?

	Monday	Tuesday	Wednesday	Thursday	Friday
Kusum	badminton	gardening	swimming		cricket
Nizar		table tennis		cycling	cricket
Ruwan	badminton	table tennis	running	cycling	cricket
Meena	gardening		swimming		cricket

- e.g. On Monday Kusum will play badminton with Ruwan. (play badminton)
- 1. On Tuesday Nizar (play table tennis)
- 2. On Wednesday Kusum ———. (go swimming)
- 3. On Thursday Nizar ———. (go cycling)
- 4. On Friday everyone ————. (play cricket)

### Listen and complete the grid

Monday	Tuesday	Wednesday	Thursday	Friday
netball practice at 4.00p.m.				

Test your knowledge of sports.

# Do you know?







- 1. How many players are there in a cricket team?
- 2. Name three games played with a racket.
- 3. In which game do you use a shuttlecock?

# **Sports and Hobbies**

LESSON 2
UNIT-5



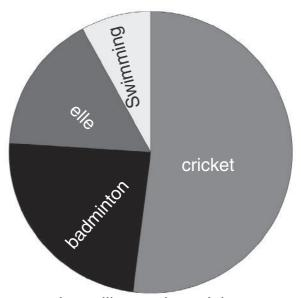
#### Look and write

most

least


many

few



- 1. students like to play cricket.
- 2. ———— students like to play badminton.
- 3. A students like to play elle.

#### Do the puzzle



# LESSON 2 UNIT-5

#### Do a survey

# • Ask your friends and fill in the grid

What's the sports event you like most?

Name	50 m	100 m	High jump	Long jump	50m × 4 relay	100m x 4 relay

## Fill in the grid

Name of the game	No. of students
50 m	
100 m	
High jump	
Long jump	
50 m x 4 relay	
100 m x 4 relay	

Draw a pie chart using the above information.

# **Sports and Hobbies**

LESSON

3
UNIT-5



#### Write

Write the	announcement	for the	200	metres	race.
WWIILO LIIO	an in to an ioon in on it	101 110		11101100	I acci

We're now going to begin					



#### **Complete the report**

### Vijaya Vidyalaya

#### Programme

- 2.15 p.m. 50 metres race
- 2.30 p.m.  $50 \text{ m} \times 4 \text{ relay race}$
- 2.45 p.m. 100 metres race
- 3.00 p.m. 200 metres race
- 3.15 p.m. Interval
- 3.45 p.m. 100m x 4 relay race
- 4.00 p.m. Sack race
- 4.15 p.m. Drill display
- 4.45 p.m. prize giving



#### Use 'was' or 'were'

giving.

#### Write

Write the programme of the last sports meet in your school.

Time	Event
2.00 p.m.	100 metres race
3.45 p.m.	Interval
	<u> </u>
5.15 p.m.	Prize giving

# Sports and Hobbies

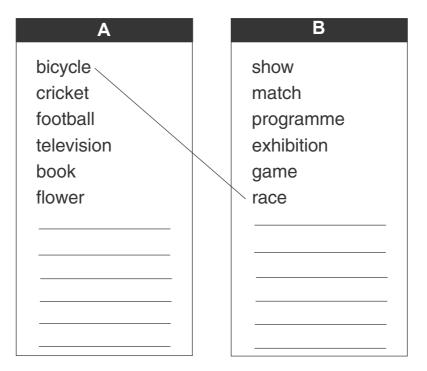
LESSON
4
UNIT-5



## Complete the dialogue

held	d sta	rting	sports	;	going	hobbies		
	first	anyth	ing	o'clo	ck	exhibition		
.0.	Hello, Meena. Where are you————————————————————————————————————							
O.	I am going to	the ——		(	(2).			
A17	What exhibiti	on?						
0	It's the annua				` '	•		
	What time is	it				<b>—</b> (5)?		
Ω.	At 9 ———					(6) in the morning.		
	Are you going to buy ————(7) special?							
<b>Q</b> .	Yes, I want to buy a book on —————————————————————————————————							
	Yes. I want to buy a book about ————(9). Let's go together.							
Match	and write the	answers						
What a	re you going to	see? do? watch? Play?	а	TV ricket bicycle ny home				
l' am go	oing to see——			-		  		

#### Match and write



#### Write

Select a sport and a hobby you like most. Write four sentences about each.

My favourite sport	My nobby

# **Sports and Hobbies**

LESSON 5 UNIT - 5

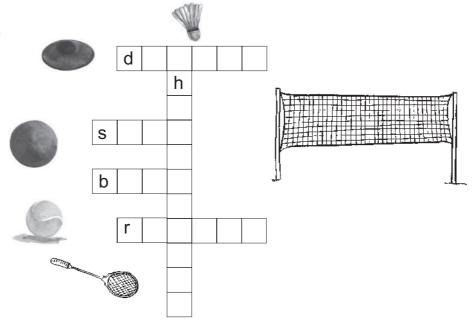


# Complete the lists

javelin throw	tennis	high jump	long jump	pole vault
shot put	football	cricket	hockey	discus throw
netball	volleyball	swimming	elle	table tennis

Individual games / sports	Games that need two or four players to play	Games that need two teams to play

Do the puzzle





# LESSON 5 UNIT-5

# **Sports and Hobbies**

#### **Bingo**

Kandu is catching the ball.

Kandu is throwing the javelin.

Kandu is putting the shot.

Kandu is throwing the discus.

Kandu is playing badminton.

Kandu is kicking the ball.

#### **Correct and write**

Look at the Pupil's book.

1. Nizar is putting the javelin.

2. Ruwan is throwing the shot.

3. Roy is playing the discus.

4. Meena is hitting the ball.

- 64 -

LESSON

6
UNIT - 5



#### **Practise**

Look at the Pupil's book. Ask and answer.

T	L	1_	A
I A			11

		Roy		Friday	
Where	was	Nizar	on	Wednesday	afternoon?
		Kusum		Ĭ	

# Table 2

He/She was in the	e swimming pool. e school playground. e school hall. e stadium.
-------------------	---

\_\_\_\_\_\_

## Table 3

Was Rasam on The	ere was Kusum	on	Thursday afternoon?
------------------	---------------	----	---------------------

### Table 4

He/She	was	at the	•••••

### Table 5

What	was	he/she	practising?

### Table 6

He/She	was	practising	
110/5110	vv as	practising	******

# Ask your friends

	Swimming	Volleyball	Badminton	Netball	Cricket
Monday		Saman			
Tuesday					
Wednesday					
Thursday					
Friday					
Saturday					
Sunday					

### Write sentences

Write sentences using information from the table.

	Saman was at the playground on Monday. He was playing volleyball.
3.	
4.	
5.	
6.	

LESSON UNIT - 5



# Listen and fill in the grid

Na	ame	Sport	Where
Write			
Write	sentences using	information from the grid	d.
	arion Jones was ces at the Olym	s the winner of the 100 m pic Games.	etres and 200 metres
2. —			
_			
3. —			
4. —			

### Read and underline

Look at the list of games/sports. Which of these does your school practise?

Select and underline.

Badminton basketball boxing cricket elle football hockey kabadi netball soft ball cricket table tennis

volleyball-----



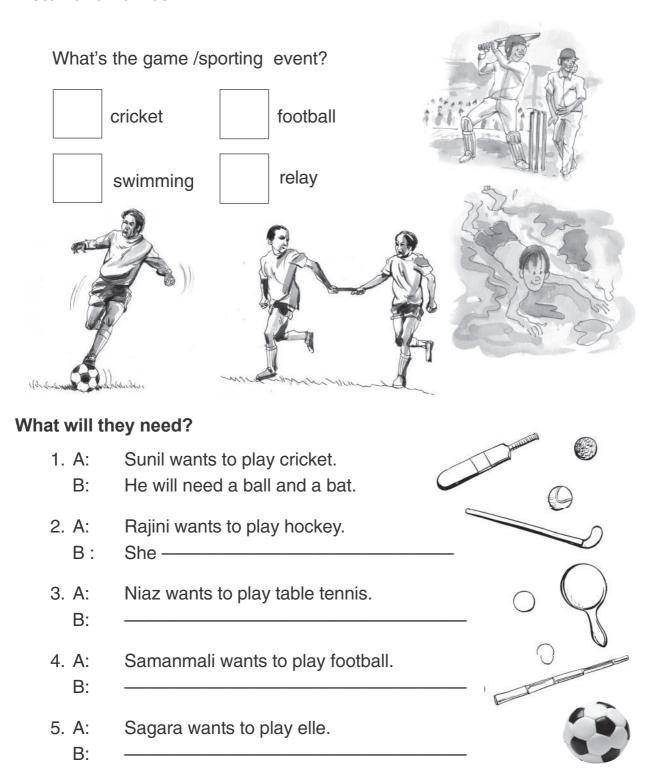


Our school has a badminton team.

LESSON 8 UNIT - 5



#### Listen and number





# LESSON 8 UNIT-5

# **Sports and Hobbies**

### Write

Guess what they are going to play?



- Shyama has a shuttlecock and a racket.
   She is going to play badminton.
- 2. Bala has a pair of boots and a ball.

He —



3. Jayasena has a bat, a ball and some stumps.

### Write

What's your favourite sport / game? Write about it. (What you need; the number of players; how you play it.)

LESSON

1
UNIT-6



### Read, find and write

### What should they wear / take / have?

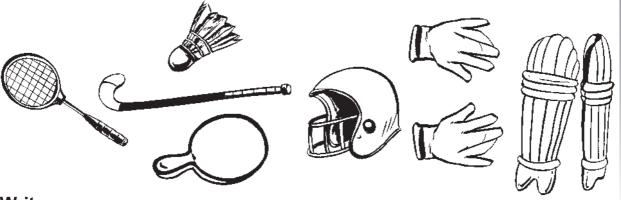
Amali wants to play badminton.

Ruwan wants to play cricket.

Meena wants to play hockey.

Roy wants to play table tennis.


- e. g. Amali should take a racket, a shuttlecock and a net.
- 1. Ruwan -----
- 2. Meena -----
- 3. Roy-----



#### Write

• Select a game. Advise your friend what he/she should wear/take/ have to play that game.

#### Sort and write



- 2. many games and sports
- 4. held only in Greece
- 7. held in various countries

- 3. only men could take part
- 5. only a few games
- 8. winners receive medals

### Write

The ancient Olympics were <u>held only in Greece</u> but the modern Olympics
are held in various countries. In the ancient Olympics there were
———— but in the modern Olympics———

LESSON 3 UNIT - 6



# **Complete the sentences**

# • What do you say when ...

1 you hurt someone?		5
« <u> </u>	"	
2 someone helps you?		
"		11-160
3 you want to talk to someone?	В	
"	,,,	
4 you meet friends?		
"	"	
w and write	and a large	

### **Draw and write**

### Read, find and write

### • What's the game?



1. I need a racket to play this game. This game is played mostly indoors. I hit something made of feathers over a net to the other player.

\_\_\_\_\_

2. I need a small plastic ball that bounces to play this game. I hit the ball with a small racket made of wood. It is an indoor game played on a table.




3. I play this game with ten

3. I play this game with ten others. It is an outdoor game played on a big field. I can use my head and feet but not my hands.

\_\_\_\_\_

4. I have six other girls in my team when I play this game. We have to put the ball through a ring with a net to score a point.



What is your favourite game?

What things do you need to play that game?

How many players do you need to play the game?

My favourite game is ————. I need ————. I need ————.

5 UNIT-6




#### Read and match

Look at the words in thick type in the pupil's book.

Match and write the words against their nearest meaning.

- 3. Quick movement of parts of the body to keep them healthy.
- 4. Resting and enjoying. = ———
- 5. Strong and fit in body.



#### Fill in the blanks

Complete the sentences using words given in thick type in the Pupil's book.

- 1. Sports and games help us to ———— our bodies.
- 2. There are many of sports and games.
- 3. In a team the players learn how to work in —————
- 4. Sports and games can be used as a ————.
- 5. Sports and games give us bodies.



# LESSON 6 UNIT-6

# Sports and Hobbies

# Make your own placard

Complete and order.	
Cut, draw, colour, write, display, take	
a slogan.	
the picture.	
a 4" x 18" piece.	
———— some cardboard.	A MED
a picture.	
it in the classroom.	
Arrange and write  keep healthy sports you	
together sports people bring  2.	·.
games stay and healthy	play
3 for games relaxation	·.

T UNIT - 6



### Look and write

M. Sinclair	Sangakkara	b Dharmasena	20	
Sinclair was the opening batsman. He was caught by Sangakkara off the bowling of Dharmasena. He scored twenty runs for New Zealand.				
S. Jayasuriya	c Parore	b Oram	38	
Jayasuriya was				



# LESSON 8 UNIT-6

# **Sports and Hobbies**

### Write

	Question 1.	Who won the first Olympic medal for Sri Lanka?	I
	Question 2:	Who was the first Woman athlete to win an Olympic medal for	Sri Lanka?
 	Question 3:	In which event did she win this medal?	Send in your answer to:
' 	Name	:	Olympic Quiz Lotus Airways
l	Address	:	P. O. Box: 1315 Jetty Street
ı	School	·	Colombo 02.

#### Write the numbers

### What do you have to do to enter the competition?

Write your address () answer the three questions (1) cut of the coupon () write your name () write the name of your school () write the address of the company () put it inside the envelope () post the letter () paste a stamp ().

## Complete the voucher

CONGRATULATIONS	13	
To (1) ———————————————————————————————————		
You are the lucky winner of the Olympic Quiz competition organised by		
(3)		
You v	will receive a	
(4)to the Oly	mpic games held in	
(5) in (6)		
Fly Lotus Airways. We make you feel special.	Strumb-	
666	Managing Director Lotus Airways	

## NOTES

## NOTES